Automated Inspection & Intelligent Material Handling for Waffles

MONTROSE Technologies Inc.

www.montrose-tech.com

Montrose inspection and handling systems provide a complete inspection, rejection, and handling solution created just for waffle manufacturing lines. Receive comprehensive statistical analysis of variability while removing human involvement from inspection, rejection, laning and grouping.

A high speed, turnkey system that allows you to:

- 1. Assure quality on a 100% monitoring basis.
- 2. Remove individual defective and non-conforming product from the line.
- 3. Monitor process statistics to pinpoint causes of waste.
- 4. Lane and group in-spec waffles for packaging.
- 5. Rapidly recognize a positive ROI by improving quality, reducing waste, and automating production in previously labor-intensive areas.

Solution Components	SnapQC	FocalPoint	MT Series	AutoLaner
3D & True Color Inspection		\checkmark	\checkmark	
Bottom Color Inspection	\checkmark		\checkmark	
Automated Rejection			\checkmark	
Laning and Entrance to Packaging				
Weight	\checkmark			
Statistical Analysis and Reporting		\checkmark	\checkmark	
NEMA 4X		\checkmark	\checkmark	\checkmark
Sanitary Design	\checkmark	\checkmark	\checkmark	\checkmark



MT-50 In-line Inspection Systems for Waffles

Isolate and Eliminate Sources of Waste

Automated inspection provides real-time and historical information on fault, and out-of-spec conditions, allowing you to isolate the issues causing the most waste by lane, shift, product, line, and plant. The measurement results will also make it easier to reach consistent quality when developing new products or when formulation changes are made.

Analysis Type	Example Faults	Impact on Customer or Plant	Rejection Capability	Statistical Analysis
Geometrical Analysis	Broken Edge Defect	Product rejection		Worst Fault Pareto
	Ovality Thin	Customer complaints	0-100% fully under plant control	Reporting
	Voids Holes	Handling problems (jamming at packaging)		Dashboard
Color Analysis (Top and Bottom)	Scorched Too dark	Consumer Complaints	0-100% fully under plant control	Worst Fault Pareto
	Visible Debris Too much/little topping			Reporting
	Too little topping	Product rejection		Dashboard

Measure, Analyze, Reject

The MT Series inspection system is typically installed prior to the freezer to save from freezing product that will not be packaged. As well, the system removes waffles that would become frozen together and cause packaging jam-ups. Usually layouts allow for a single system to inspect waffles originating from more than one iron set and, during start-up reject 100% of the waffles for an individual iron that is stabilizing.

Automated Inspection & Intelligent Material Handling for Waffles

MONTROSE TECHNOLOGIES INC.

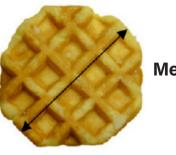
www.montrose-tech.com

Height Analysis



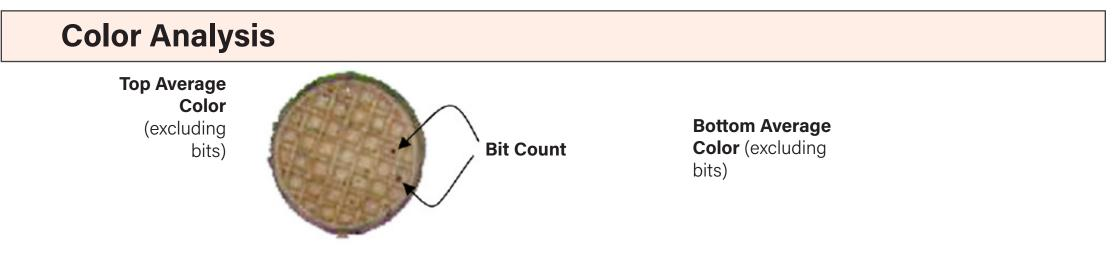
Profile height calculations are based on hundreds of individual height values gathered on every product, which leads to a measurement accuracy of ± 0.5 mm. **Mean Height** and **Void Area** (depressed area) are other common measurements applied to waffles.

2D Analysis



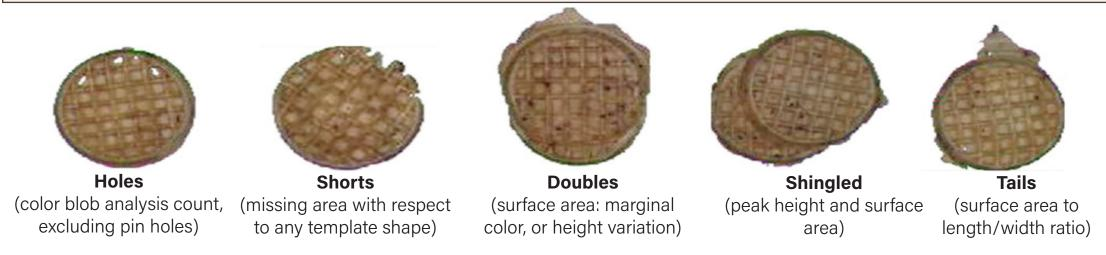
Mean Diameter

Two dimensional calculations are based on an accurately defined perimeter, which is imaged by both overhead cameras.2-D measurement accuracy is ± 0.5 mm. **Mean Diameter, Length, Width, Surface Area, and Volume** are other common measurements applied to waffles.



True color calculations, on both the top and bottom surface of the product, are measured in various units such as L*a*b*. and BCU.

Fault Analysis



Dents (peak height), tears (height, holes), flats (height blob analysis, depressed region), oil stains (color), and raw (perimeter color) are other common waffle faults.

Only common examples have been pictured. There are many standard measurements that can be used, individually or combined within formulae, to qualify your product. **All visible product characteristics and faults can be quantified.**